

## **CITY OF RACINE**

## **General Application Form**

Department of City Development 730 Washington Ave., Rm. 102

Racine, WI 53403

Phone: 262-636-9151

Fax: 262-635-5347

Type of Reviews		
☐ 2035 Comprehensive Plan	☐ Certified Survey Map	☐ Design Review (\$0 Fee)
Amendment (\$0 Fee)	(\$170 + \$50 per lot)	☐ Research Request (\$0 Fee)
☐ Administrative Review	Conditional Use Permits	☐ Rezoning (\$830 Fee)
(\$0 Fee)	(\$695 Fee)	
ADDRESS: STREET: 1190 Inte	MALL LLC exterte funcion: August as	STATE: 6 A ZIP: 309 09
TELEPHONE: 706 863 2222	CELL PHONE:	9 0 1 1
EMAIL: 2 Johnson @ hull	pa. com bmooner	y a null parcom
PROPERTY ADDRESS (ES): 5501 CURRENT ZONING: B-2 CURRENT/MOST RECENT PROPERTY USE PROPOSED USE: 5400 PROPOSED ZONING (only if applicable):	CELL PHONE: 706 883 2069  OG. COM EMOONEY  DURAND AVENUE RI  E: MALL - Commercial  TERIOR FACAGE IMP	STATEGA ZIP: 30909  STATEGA ZIP: 30909  POR 831 8982  COM  HEINE WS 53406  RETAIL  FOURMENTS  ensive Plan Amendments):
CURRENT CONADREHENCIVE DI ANI DECIG	NATION: Jorly for comp plan amondment	en)
	iNATION: (only for comp plan amendment IGNATION: (only for comp plan amendme	
PROPOSED CONTREHENSIVE PLAN DESI	iditation. (only for comp plan amendme	116)
	ded in the area of the requested zoning? Option to Purchase   Lease	
*NOTE: The owner of the property (if di	ifferent than the applicant) must sign this	application.
OWNER & APPLICANT AUTHORIZATION	ε	
	statements made by myself and constituting	
	presentation of any information on this app	
	est is approved, it is issued on the repres	
, .,	lding permit(s) or other type of permit(s) m	•
· ·	ons of approval. The applicant/owner by the	=
	tion of all on-site and off-site improvemen	ts as snown and approved on the final
plan:	1.00	
Owner (s) Signature:		Date 6///8
Print Name: John G. Mul	herin	
14	1	Date (0)
Applicant (s) Signature:	boood	Date VIII



☐ General Development Application Form

## **CITY OF RACINE**

## **Conditional Use Permit Checklist**

Department of City Development 730 Washington Ave., Rm. 102 Racine, WI 53403

Phone: 262-636-9151 Fax: 262-635-5347

A	p	рl	li	C	a	n	t

□ Landscaping


	SITE PLAN(S)
	- MUST BE DRAWN TO AN ENGINEER OR ARCHITECT SCALE AND PROVIDE THE FOLLOWING INFORMATION (Unless otherwise noted, provide 3 copies of the Site Plan. If full-scale architectural plans are submitted, one copy of the plans shall be no larger than 11"x17". The reduced copy does not need to be to scale. NOTE: Submit 8 sets for Planned Developments). Complete, scaled and legible plans are required. If you are unable to provide this information addressing all the requirements below, you may wish to contact an architect to assist you in creating your documents for submittal.
Pla	ins Should Include
	Lot Information
	- Clearly identify the lot(s) being requested for Conditional Use. Include accurate lot dimensions, and the location of the lot in relation to adjacent streets, curbs, and surrounding lots. Provide a North arrow, and note the scale used (i.e.: 1"-20').
	Structure Location
	- Location of all structures on the lot. All structures shall be drawn and dimensioned. Show the distance of the structures from property lines, as well as the distance from other buildings on the lot.
	Ingress/Egress
	- Show the access drives, and their widths, into the site. Also show any recorded ingress/egress or other easements (check with the Register of Deeds for this information). Show location and width of all easements within the site and at the property line/s.
	Parking Lot
	- Show all on-site parking areas with stall sizes. Legal stall size is 9' wide by 19' deep. Indicate the width of all drive aisles accessing the parking. Show the curb line, wheel stops, any loading areas on the building/site, and location of handicapped spaces.
	Trash/Utility Areas
	- Show the location of trash or utility areas and how they will be, or are, screened (i.e.: fencing with slats, wood fencing, landscaping, etc.). Trash bins/dumpsters require 6' opaque screening with closing gates.
	Fencing/Walls
	- Show the location and height of all existing and proposed fencing or walls and what materials they are/will be made of. Show any outdoor patio areas, even if located below a canopy.
	Outdoor Lighting
	- Show all existing and proposed outdoor lighting located on the building and on the site itself. Provide the height of the lights by measuring from grade to the top of the fixture. Identify the type of fixture and angle/direction of the light beam. If an under-lit canopy is requested, a photometric plan prepared by a licensed company is required with the submittal.

Provide a landscaping plan showing all existing and proposed landscaping. Indicate the plant species, sizes (caliper or gallon), and location of plantings on the site plan. Indicate and identify if existing landscaping is

proposed to be altered. Species to be non-invasive, salt tolerant and drought resistant.

	Surface Details
	- Indicate the surface detail of all outdoor areas (i.e.: grass, gravel, asphalt, concrete, pavers, etc.).
	Sewer/Water
	- Show the location of all sewer, water and storm sewer lines (only for new construction or project where there is
	an increase in impervious surface).
M	Signage
0	Provide proposed signage information for the project. (Note: This is required if signage is the reason for the
	conditional use. If not, signage may be approved separately from the Conditional Use review unless otherwise
	indicated by Staff).
	Drainage/Grading
	- Show on-site surface water drainage and grading, and building and ground elevations (new construction only).
	FLOOR PLANS & ELEVATION DRAWINGS TO SCALE: (Unless otherwise noted, provide 3 copies, One of the three
	copies shall be no larger than 11"x17". The reduced copy does not need to be to scale. (NOTE: Submit 8 sets for
	Planned Developments): If you are unable to provide this information addressing all the requirements below, you
	may wish to contact an architect to assist you in creating your plans.
	Scaled Floor Plans
	- Provide an 'as-built' copy, and a 'proposed build out' copy if any changes to the internal layout are requested.
	Scaled dimensions of all interior areas shall be provided. These areas may include office spaces, general work
	areas, storage areas, waiting rooms, repair areas, bathrooms, garage areas, kitchen areas, etc.
X	Architecture
$\cup$	- Provide detail of existing architectural treatments on the entire building exterior. If remodeling, repairing, or new
	construction work is part of this proposal, also provide information on proposed colors, materials, and extra
	features such as awnings, canopies, porticos, etc. Identify what materials the building will be constructed of (i.e.:
	masonry, brick, etc.). Indicate any proposed changes to the materials (including the roof).
	ØTHER INFORMATION
X	Written Description
$\mathcal{O}$	Provide a DETAILED, WRITTEN description of the proposed business. Provide information about the type of
	business, machinery involved, type of product produced and/or services being provided, noise issues, parking
	data, etc. Additional information may be requested throughout the review process.
	Deliveries
_	- Discuss anticipated truck traffic and size of trucks, as well as frequency of deliveries and pick-ups.
	Maintenance Plan
	- Provide a site maintenance plan, indicating who will be responsible for things such as grass cutting, garbage and
	litter removal, enforcement of parking standards, clearing of snow, daily site up-keep, etc. If these duties will be
· personal	contracted out, include a copy of the contractor's proposal or agreement.
A	Indicate any plans for future expansion, if applicable  Review Fee — of four of Etception Then Pag 681  A non-refundable review fee of \$695.00, payable by cash or check, made out to the City of Racine shall be
	Review Fee - optional it Etception   Hen May 5
	submitted with the complete submittal+. If this request is being made in conjunction with a rezoning request,
	the combined fee is \$1,120.00.
	I certify that all items checked above have been provided. I understand that not providing all of this information may
	result in an incomplete application and delay the consideration of my project for approval.
	SIGNATURE: DATE: W///

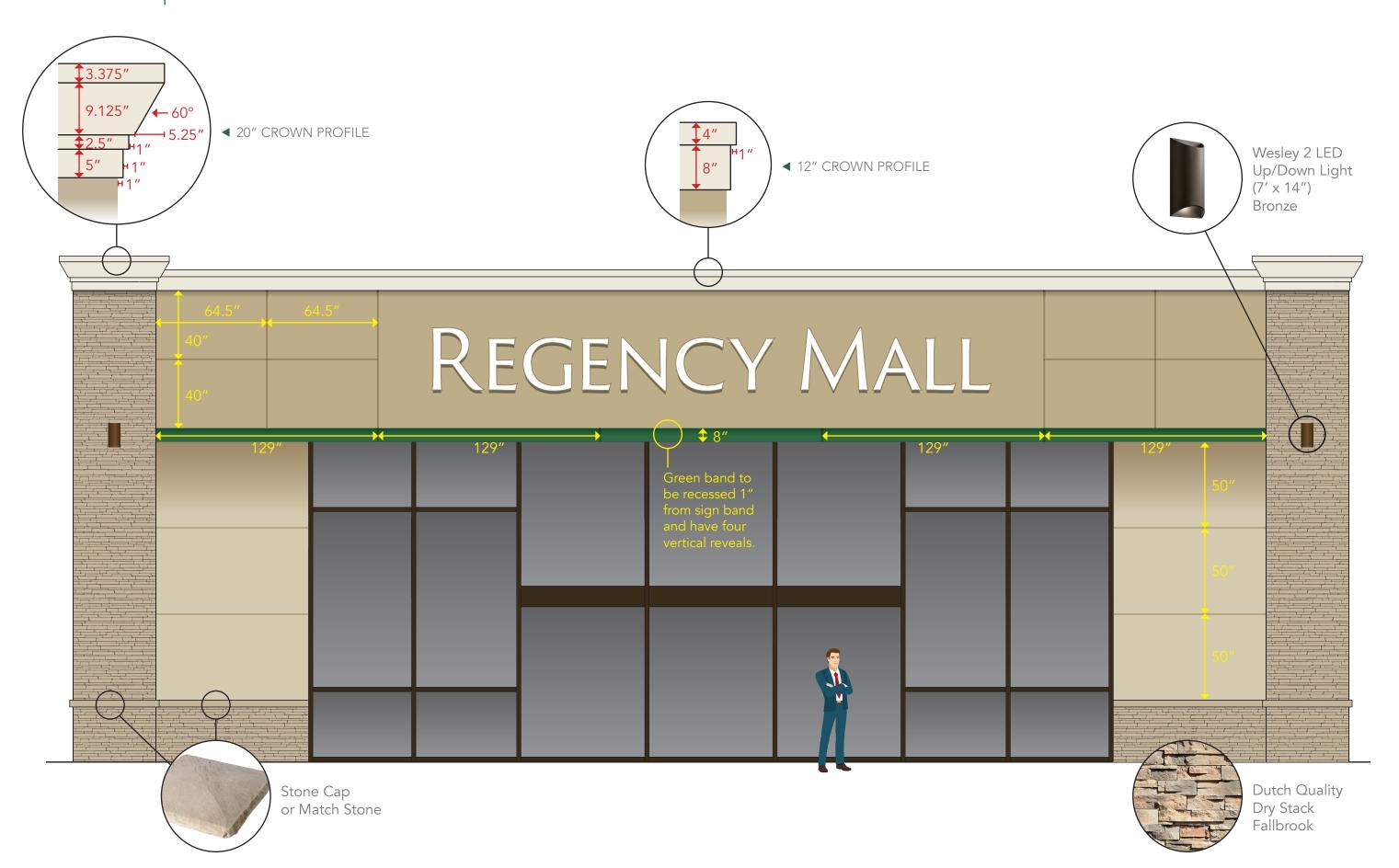


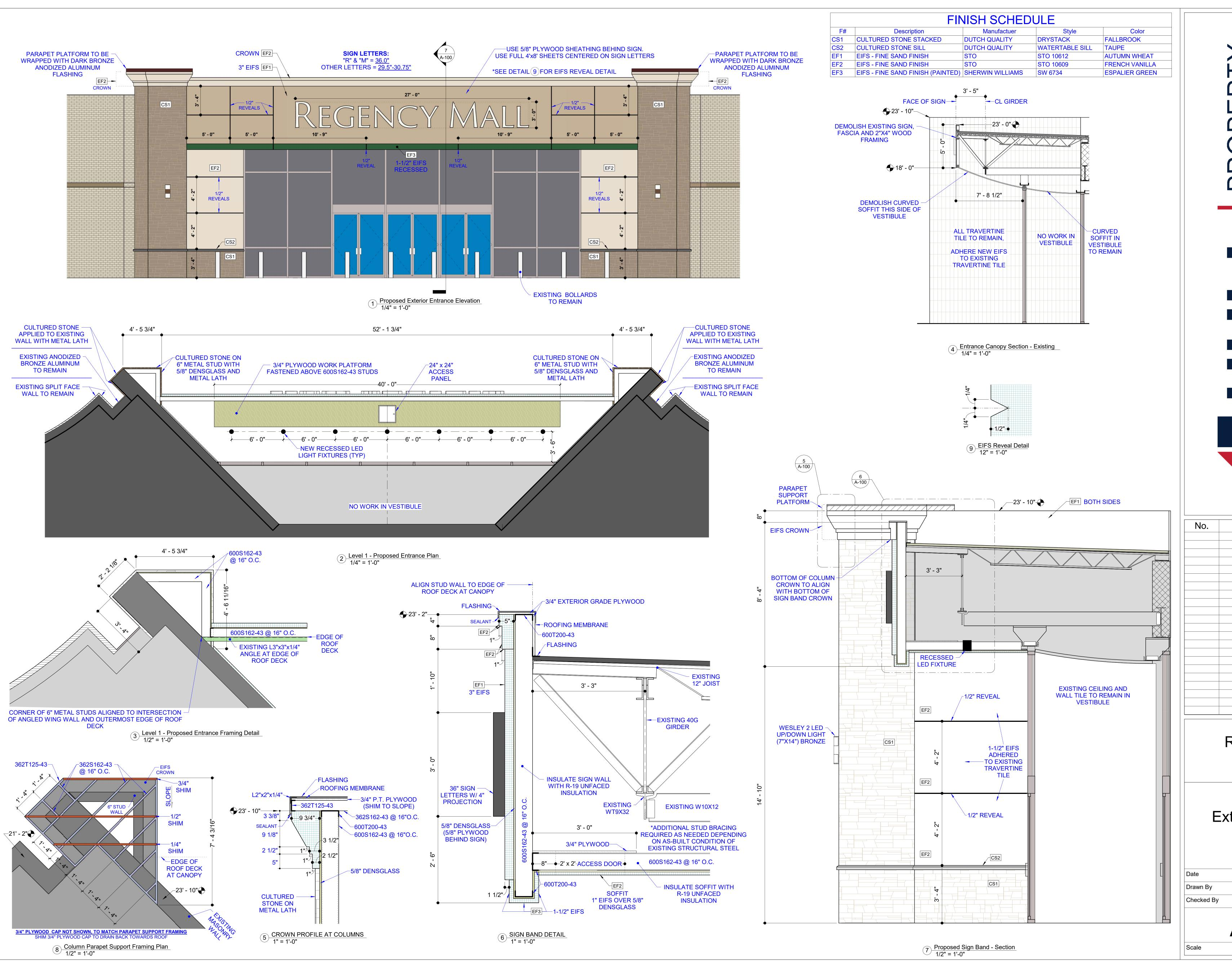














No. Desc	cription	Date
_	_	
Reger	ncy Mall	
Racir	ne, WI	
	,	
Exterior	Entrope	20
		J <del>C</del>
Reno	ovation	
e	05	5/11/2018
wn By		JEL
ecked By		HPG
Α-΄	100	
	. •	