CITY OF RACINE

Comprehensive Energy Independent Community Plan

October 4, 2019

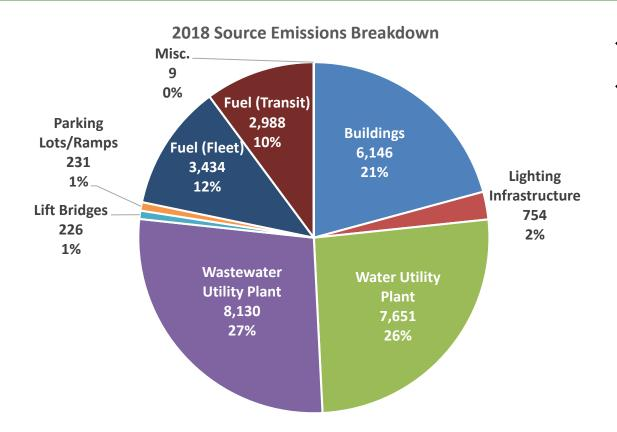
- Energy Baseline Analysis
- Preliminary Audit Summary



1,

Energy Baseline Analysis

City Operations Carbon Footprint

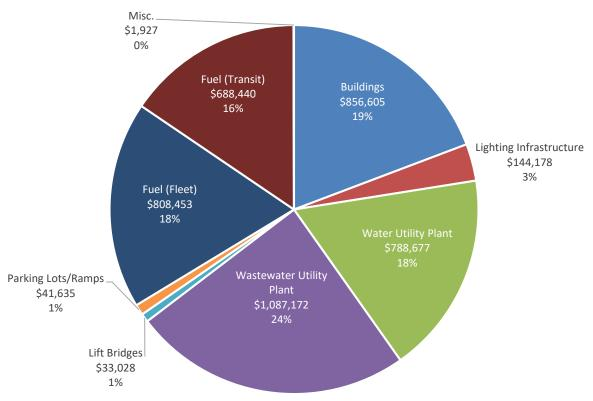


- Units=Tons of eCO2
- 2018 Emissions



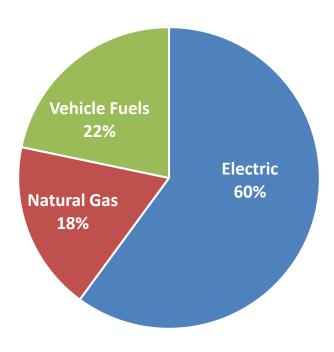
City Operations Carbon Footprint Cost



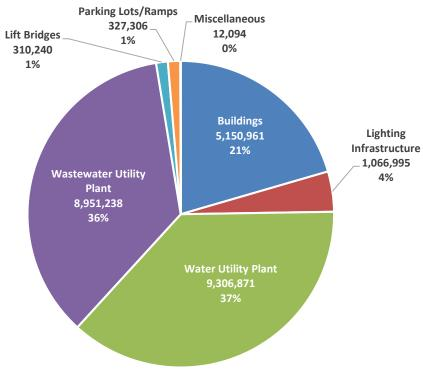


City Operations Carbon Footprint

2018 eCO2 % Breakdown



City Operations Electric Breakdown

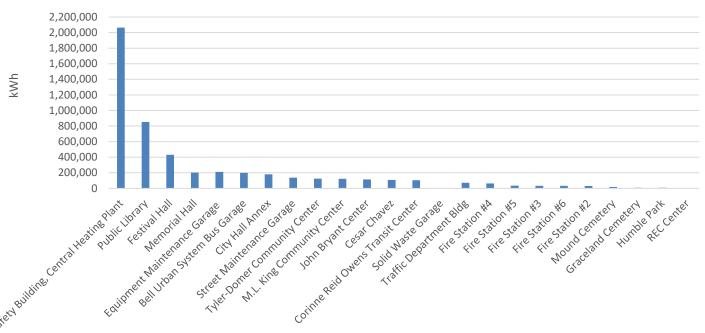


- Units=kWh
- ❖ 2018 Electric Total
- ❖ 2018 Electric Cost
 - ***** ~\$2,431,000

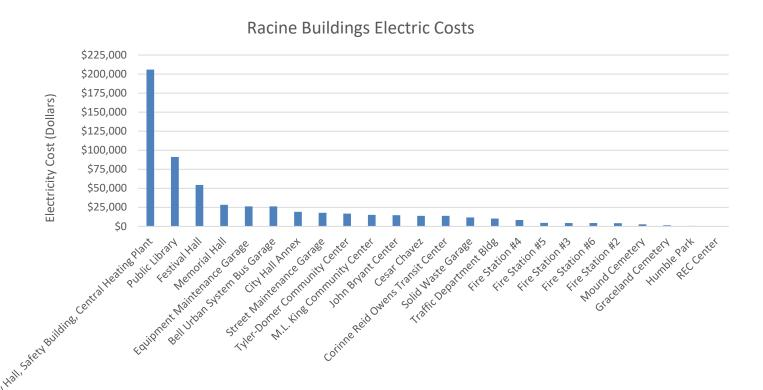
2018 Building Electric Usage Breakdown

City Operations Electric Breakdown

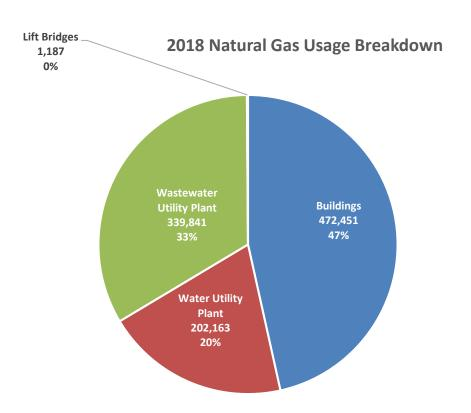




City Operations Electric Breakdown



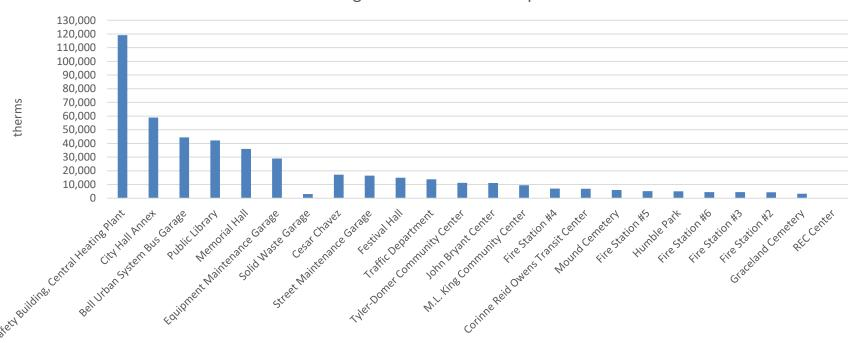
City Operations Natural Gas Breakdown



- Units=Therms
- 2018 Natural Gas Total
 - ❖ ~473,600 therms
- 2018 Natural Gas Cost
 - ***** ~\$261,600

City Operations Natural Gas Breakdown

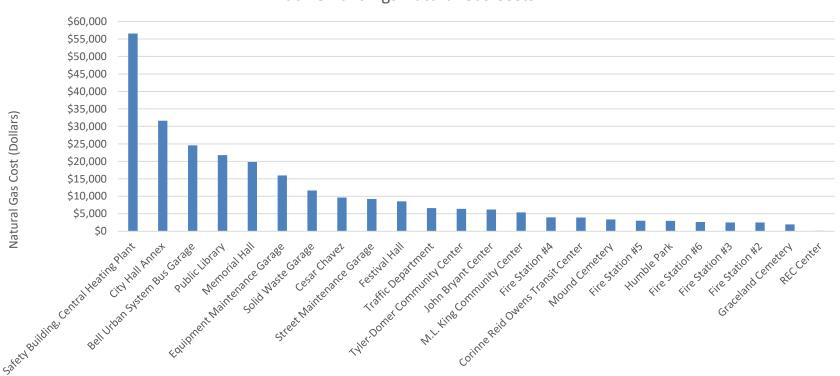





CITY

City Operations Natural Gas Breakdown

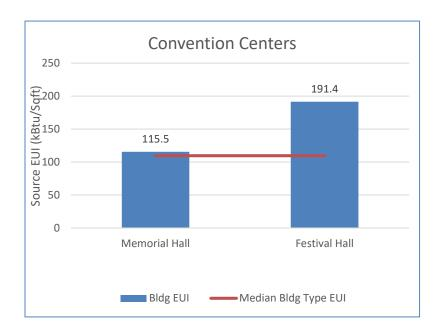


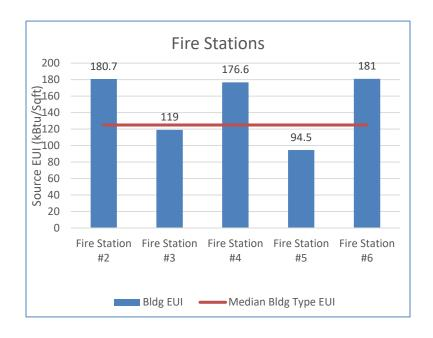


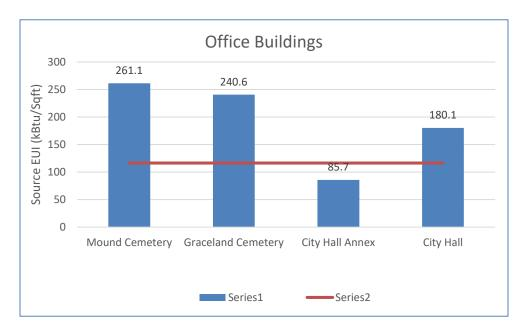
- EPA Energy Star Portfolio Manager Tool
- 30+ Buildings input into system
- Continue to work with City staff to locate data
- City staff will maintain account at completion of study

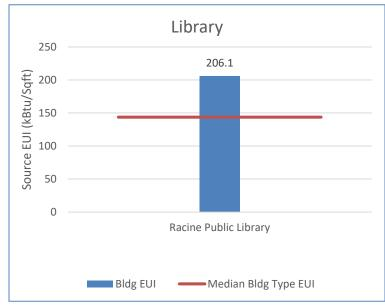


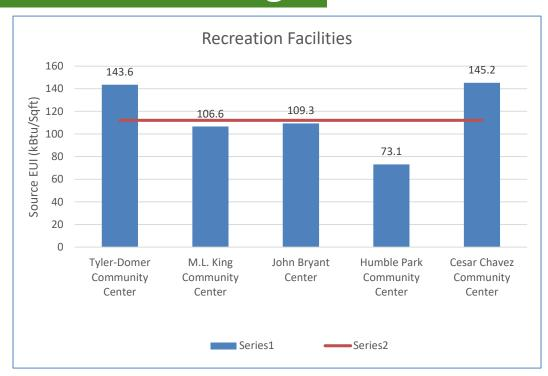
- From original building list the following have been excluded for now due to no utility information:
 - Incinerator Building
 - Hampden Place Garage
 - Park Service Center
 - Recreational Supply Building
 - Lakeview Community Center (Fire)
 - North Beach Bath House
 - Wustum Museum
 - All Golf Course Buildings
 - Horlick Concession/Storage Building
 - All Racine Zoo Buildings
 - Radio Repair Facility

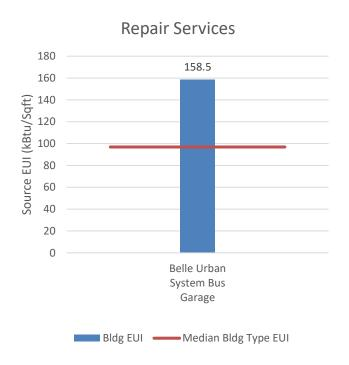


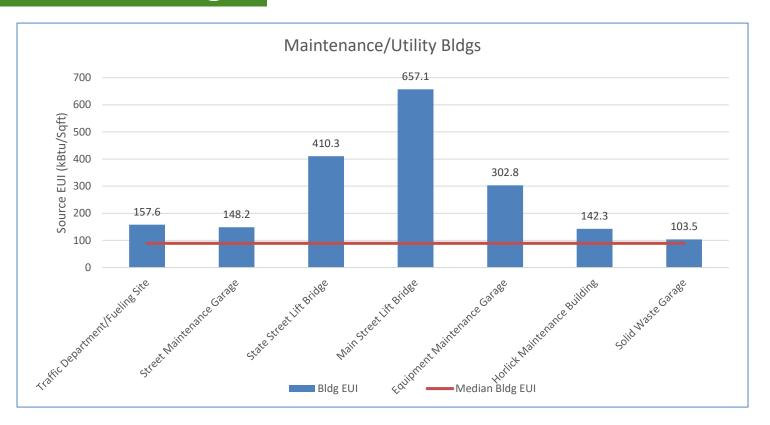


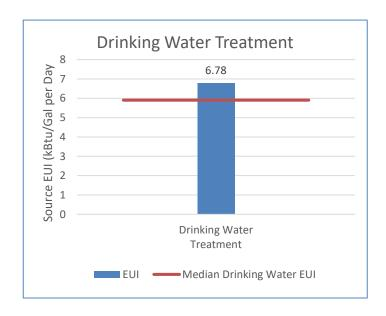


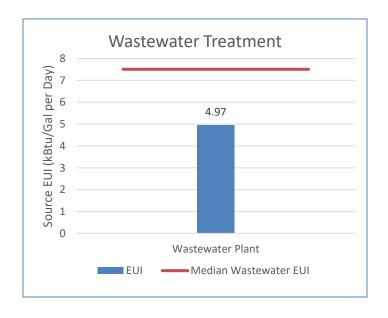








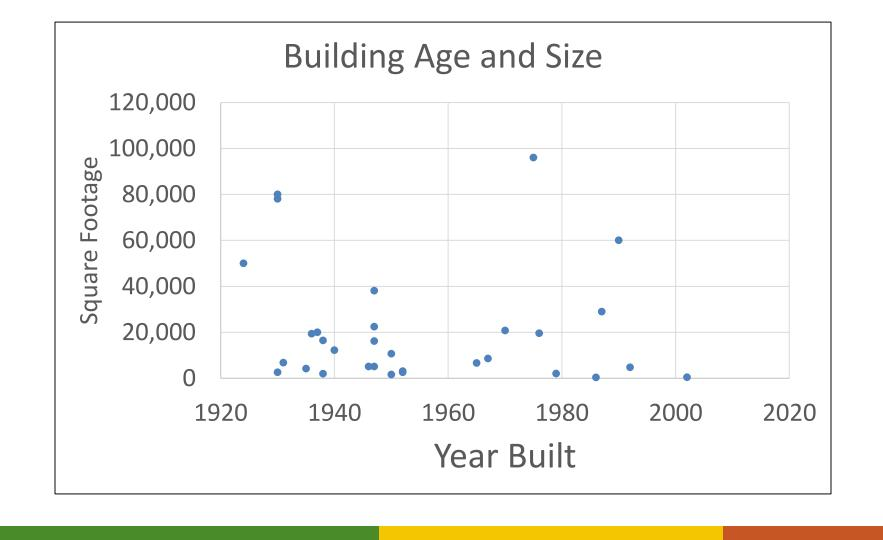




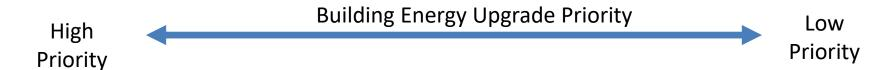
Preliminary Building Audit Summary

City Owned Buildings

City Hall and City Hall Annex Park and Recreation Buildings Police/Fire Headquarters **Horlick Field Buildings Central Library DPW Garages** Racine Zoo Buildings **Golf Course Buildings** Buildings Radio Repair Facility **Cemetery Buildings** Festival & Memorial Hall Bridge-operator Towers **Fire Stations Community Centers**



Prioritizing Investments



City pays utility bills

Plans for long term use

High usage

3rd party managed bldg

3rd party pays utilities

Light usage

Future demo potential


Unknown future

Very limited usage

Prioritizing Investments



- Continued tight operational management of building systems
 - HVAC scheduling
 - Continued equipment maintenance
 - Reasonable temperature setpoints and dead bands
 - Lighting schedules




Humble Park

Gym Lighting

Control Opportunity

- Implement lighting upgrades
 - Replace fluorescent with LED
 - Include occupancy sensors throughout
 - Include daylight sensors for lighting near windows



City Hall Lighting Retrofit and controls opportunity

- Upgrade HVAC systems when at end of life
 - Convert constant volume systems to variable volume
 - Implement occupancy controls tied to HVAC systems
 - Install high efficiency condensing boilers



Library HVAC Retrofit Opportunity

- Weatherize and insulate envelope dominated buildings
 - Fire stations, Mound Cemetery



Insulation and weatherization

HGA Next Steps

- Documents energy audit findings
- Finalize Solar PV assessments
- Compile total savings and cost
- Develop 3 timelines to achieve goals



Thanks! Any questions?

Contact:
HGA
Mike Barnett, PE
mbarnett@hga.com
608.554.5339

- Buildings found with multiple same meter types
 - Festival Hall (2 gas)
 - Equipment Maintenance Garage (2 Electric)
 - ❖ Belle Urban System Bus Garage (3 electric, 2 gas)
 - DPW Transportation Building (5 Electric, 2 gas)
 - Traffic Department Accts (3 electric, 1 gas)
 - DPW Fueling Site Accts (2 electric, 1 gas)
 - ❖ 1 Elec Acct has no recent consumption
 - Gas Acct has no recent consumption